Advanced in vitro exposure systems

VITROCELL[®] 24/24





Compact Design

5 doses @ 4 replicates 1 control @ 4 replicates

VITROCELL® 24/24 Exposure Module

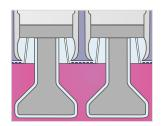
For 24 cell culture inserts (24-well size)



The VITROCELL® 24/24 module system has been specifically designed and engineered to facilitate the research of human cell cultures in direct exposure to airborne substances such as gases, complex mixtures, nanoparticles and fibers. The system authentically simulates the conditions of human physiological exposure. 6 dilutions and controlled guidance of the aerosol to 4 wells per dilution make the VITROCELL® an efficient and extremely powerful analysis tool.

Normally only one system is required: 5 dilutions with 4 inserts each are used for for exposure to the substances and 4 inserts in the same system for clean air control. Each dilution represents a different dose concentration, so that a complete dose/response profile can be obtained in one experiment. The cells are exposed at the air/liquid interface on 24 cell culture inserts using low flow rates of the aerosol.

After exposure, the cells are further processed to measure a wide range of endpoints, e. g. cytotoxicity, genotoxicity, proliferation, cellular and oxidative stress as well as inflammation (see also VITROCELL[®] assay guide).



Culture media supply The media is supplied to the module by gravimetric method or syringe.



Base module



The base module is made of electropolished stainless steel. It is autoclavable at 20 min./121° C (250° F). The base module is made of electropolished stainless steel. An optional transparent control window facilitates the external monitoring of media levels and may be easily removed from the integrated heating base. Temperature can be programmed individually.

This module is renowned in scientific circles for its reliability and durability.



Cell culture inserts (24-well size)

Aerosol exposure top



Special sealing and connection mechanisms guarantee a hermetic connection of the base module with the aerosol exposure top.

The aerosol inlets are already connected to the integrated distribution system. Evacuation from the module takes place via small holes using an individually controlled vacuum flow for each insert.

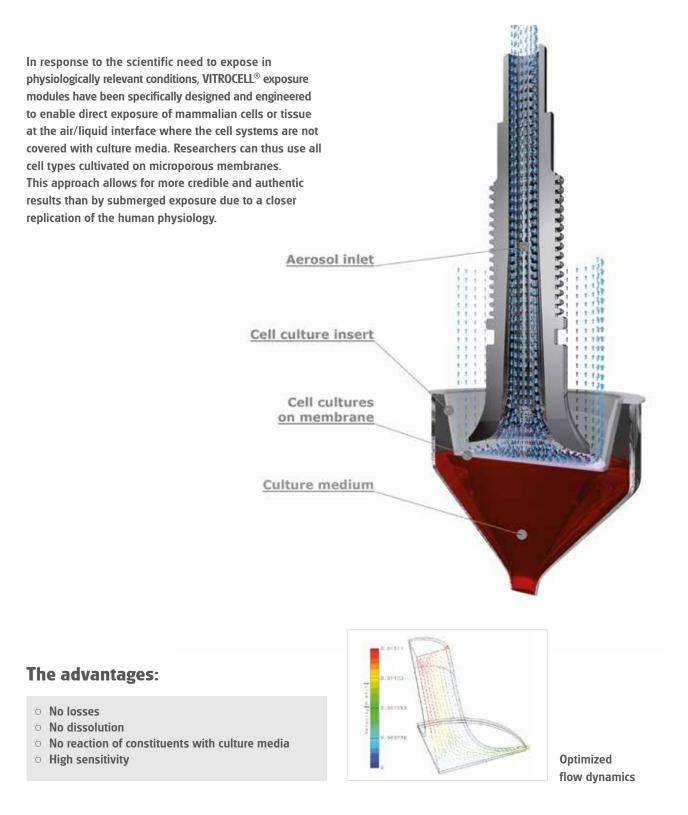
Features

- Supplied with dynamic double-jet dilution system for 6 dilutions with 4 replicates
- 24 media compartments for COSTAR[®], FALCON[®] and ThinCert[®] inserts in 24-well size
- Base module made of electropolished stainless steel for extreme durability
- Individual aerosol supply to each cell culture membrane
- Base module and aerosol exposure top are autoclavable
- Integrated, sensor-controlled heating plate
- Option: Control window for monitoring culture media levels



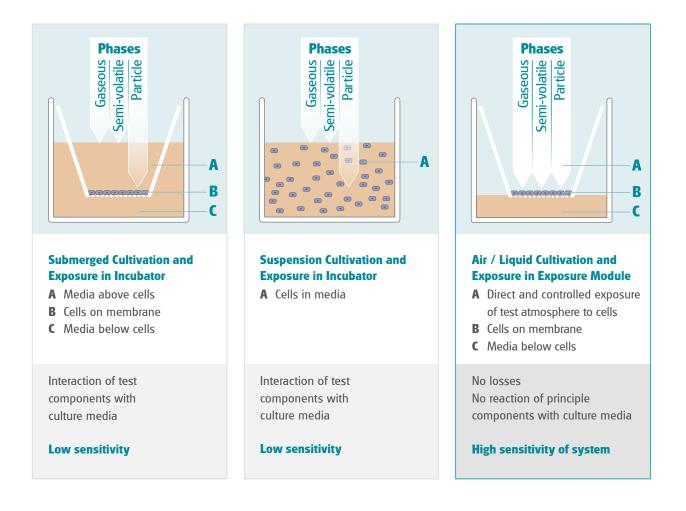
VITROCELL® Exposure Systems for Inhalation Toxicology

Direct Exposure Technology at Air/Liquid Interface





VITROCELL® EXPOSURE AT THE AIR/LIQUID INTERFACE



The exposure of mammalian cells or tissues to airborne substances is frequently performed under submerged conditions. In doing so, the test substances are dosed into the culture media. This procedure results in an undesired interaction of the formerly airborne substances with the media, causing limitations for authentic analysis.

Therefore VITROCELL[®] recommends the air/liquid interface exposure technology.





About VITROCELL®

VITROCELL[®] exclusively concentrates on the developing, producing, installing, training and servicing of advanced *in vitro* exposure systems.

The VITROCELL[®] Systems' team is driven by their vision for new in-vitro standards through state-of-the-art technology, highly qualified workmanship and absolute client dedication. VITROCELL[®] has successfully collaborated with clients from leading research institutes, contract research organizations, regulatory authorities or industrial laboratories across the world. Working with our team experts, all modules have been tailored to create durable and complete turnkey-systems for *in vitro* inhalation toxicology. Gases, environmental atmospheres, nano particles and complex mixtures are analyzed on lung cells at the air/liquid interface using these systems. VITROCELL[®] technologies are also applicable to solutions for skin research.

Over a decade of devotion to research in this specific field has given our team of design & precision manufacturing specialists the opportunity to mentor highly diversified and complex projects **from conception to completion**. We strive to become a constructive member of each research team, providing support when it is needed, advice when it is required and modules of the highest quality, which are even polished by hand before leaving here to be integrated into your workspace. Every piece of our German engineered equipment is manufactured to the highest of standards – yours.

For more information please scan the QR-Code:



VITROCELL® Systems GmbH Fabrik Sonntag 3 79183 Waldkirch Germany Tel. +49 7681 497 79-50 Fax +49 7681 497 79-79 Email: info@vitrocell.com www.vitrocell.com

